

# **Poverty & Social Exclusion**

#### **Experiences from ESPON TIPSE**

Mitchell Reardon

April 2nd, 2014



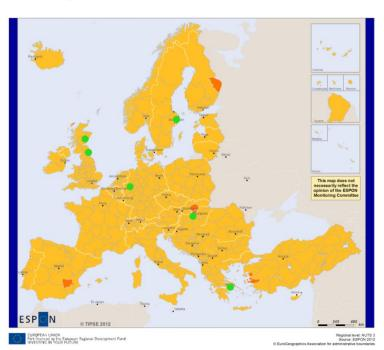
## **ESPON TIPSE**

Aim: Generate a regional database, with maps, of poverty & social exclusion indicators

Project Lifetime: February 2012 – November 2014

■ € 750 000

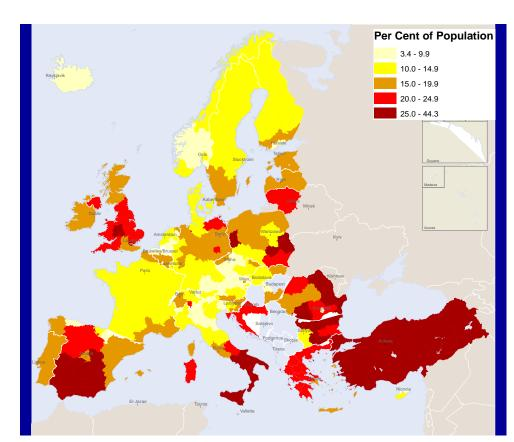
Six Partners



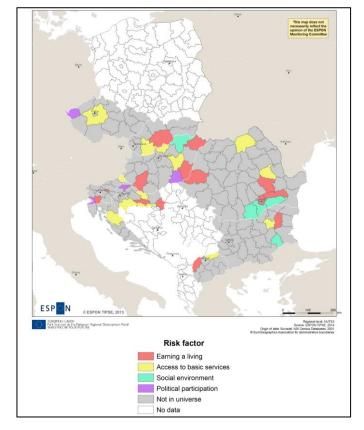


## **Poverty in Europe? Relatively Straightforward**

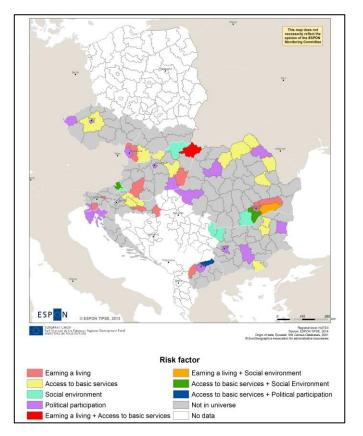
- Frequently defined in relative terms in Europe
- Share of population with less than 60% of the (national) median equivalized household disposable income



## Social Exclusion in Europe? Not as easily defined...



Representing exclusion at regional scale with national relativity



Representing exclusion at regional scale with regional relativity

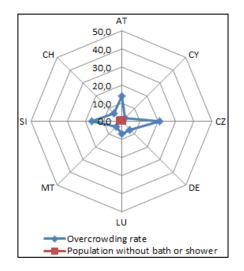


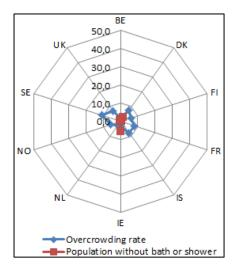
## Social Exclusion in Europe? TIPSE Indicators...

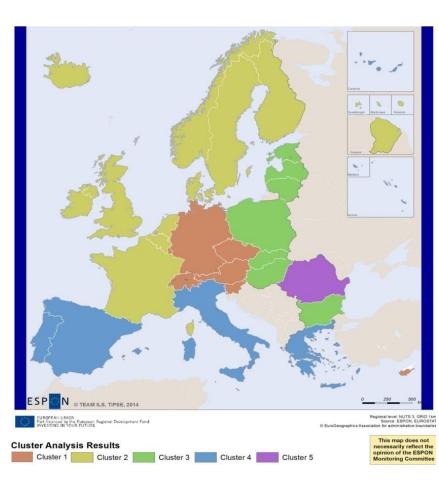
- Earning a living
  - Income & employment
    - 28 indicators
- Access to basic services
  - Housing & education
    - 8 indicators
- Social Environment
  - Age, ethnicity, immigrants, household structure
    - 9 indicators
- Political Participation
  - Voting
    - 1 indicator

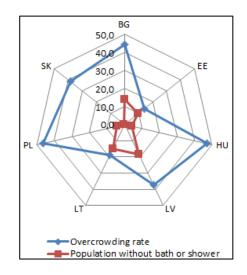


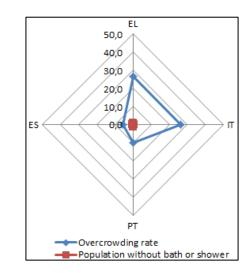
### **TIPSE Results: Cluster Analysis**



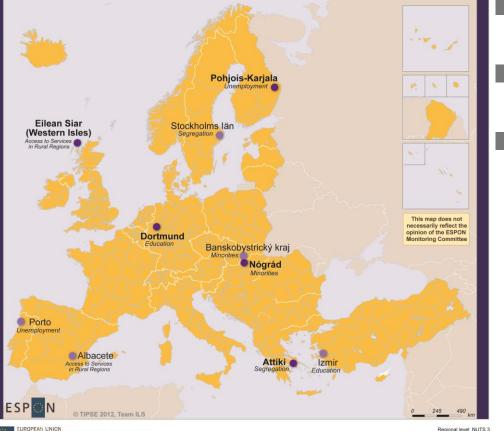








## **TIPSE Case Studies**



rt-financed by the European Regional Development Fund VESTING IN YOUR FUTURE Territorially diverse

Urban & Rural

Five Themes

Source: ESPON 2012

© EuroGeographics Association for administrative boundaries

- Education
- Unemployment
- Access to Services
- Ethnic Minorities
- Urban Segregation



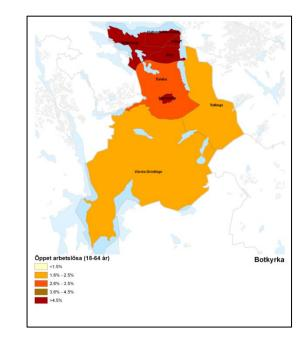
## Urban Case Studies: General findings

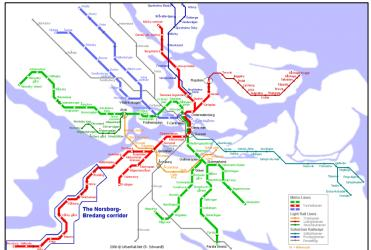
- Significant territorial variation within the urban context
  Numerous patterns of exclusion & poverty
- Territorial fragmentation in Poverty & Social Exclusion
  - Fine scale necessary, NUTS 3 inadequate
- Differences in national data collection methods may exacerbate or mask PSE phenomena



## **Botkyrka Case Study**

- North South divide
  - Labour market access & income
  - Ethnic make up
  - Mobility
  - Built form
- Perception influenced by "hidden numbers"
  - Informal economy
  - Nationality or ethnicity?
  - Paperless persons





## Botkyrka Case Study: Approaches that are working

- Bottom up approach start with individual
- Holistic Development Mandatory Social Impact Assessment
- Institutions in the community Library & Schools
- Start early Connect with young people





# Thank You

mitchell.reardon@nordregio.se



